Sidelooker Infrared LED **KEL-370P**



Features

- High reliability
- High radiant intensity
- Peak wavelength λp=940nm
- •2.54mm lead spacing
- Low forward voltage
- Pb free
- •This product itself will remain within RoHS compliant version
- Compliance with EU REACH
- •Compliance Halogen Free(Br < 900ppm, Cl < 900ppm, Br+Cl < 1500ppm).

Application

- Mouse
- Optoelectronic switch
- Infrared applied system

Description

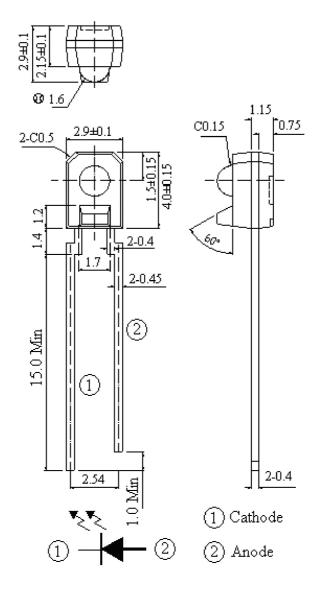
SIVAGO's Infrared emitting diode KEL-370P is a high intensity diode, molded in a plastic package. The miniature side-facing device has a chip, that emits radiation from the side of the clear package.







PACKAGE DIMENSIONS



NOTES:

- 1. All dimensions are in millimeters (inches).
- 2. Tolerance is ±0.25mm(.010") unless otherwise noted.
- 3. Lead spacing is measured where the leads emerge from the package.



ABSOLUTE MAXIMUM RATINGS AT TA =25°C

Parameter	Symbol	Rating	Units	
Continuous Forward Current	١ _F	50	mA	
Reverse Voltage	V _R	5	V	
Operating Temperature	T _{opr}	-25 ~ +85	°C	
Storage Temperature	T _{stg}	-40 ~ +85	°C	
Soldering Temperature*1	T _{sol}	260	°C	
Power Dissipation at (or below)	P _d	75	mW	
25°C Free Air Temperature	' d			

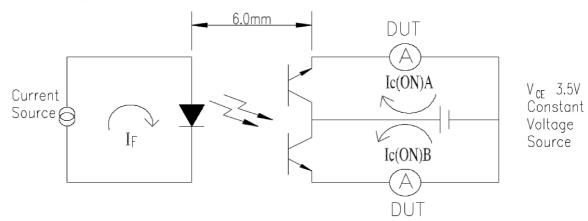
Notes: *1 Soldering time≦5 seconds



ELECTRICAL OPTICAL CHARACTERISTICS AT TA=25°C

Parameter	Symbol	Condition	Min.	Тур.	Max.	Units
Light Current	I _{C(ON)}	I _F =4mA,V _{CE} =3.5V	465		1550	μA
Peak Wavelength	λр	I _F =20mA		940		nm
Spectral Bandwidth	Δλ	I _F =20mA		45		nm
Forward Voltage	V _F	I _F =20mA		1.2	1.5	V
Reverse Current	I _R	V _R =5V			10	μA
View Angle	201/2	I _F =20mA		25		deg

Test Method For $I_{C(ON)}$: Condition: I_F =4mA, V_{CE} =3.5V

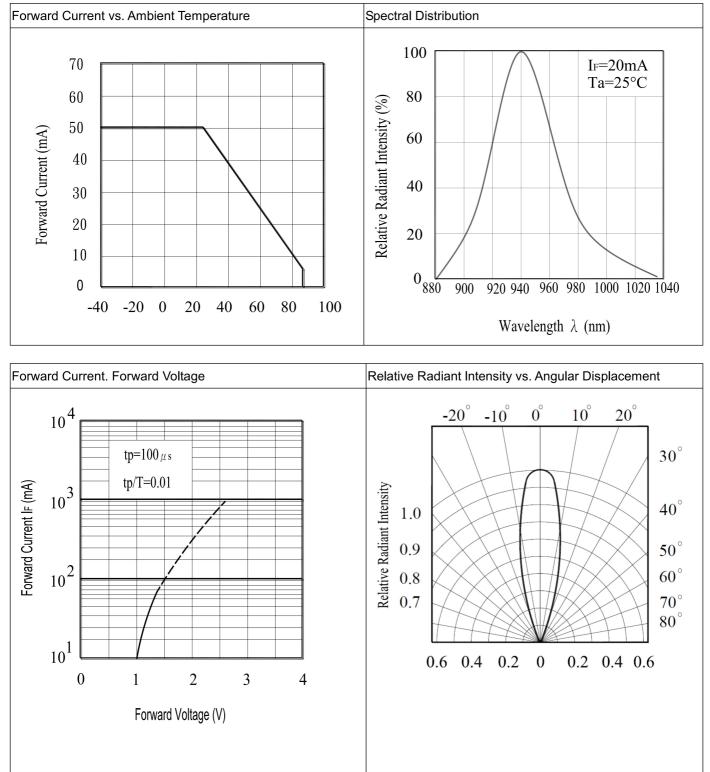


sidelooker Infrared LED

KEL-370P



Typical Electro-Optical Characteristics Curves



sidelooker Infrared LED



Packing Quantity Specification

- 1. 1000Pcs/1Bag, 20 Bag/1Box
- 2. 4Boxes/1Carton

Label Form Specification



- · PRODUCT: Part Number
- · CODE NO.: Product Serial Number
- QTY: Packing Quantity
- · LOT No: Lot Number
- · REMARKS:Remarks

Notes Lead Forming

1. During lead formation, the leads should be bent at a point at least 3mm from the base of the epoxy bulb.

2.Lead forming should be done before soldering.

3. Avoid stressing the LED package during leads forming. The stress to the base may damage the LED's characteristics or it may break the LEDs.

4.Cut the LED lead frames at room temperature. Cutting the lead frames at high temperatures may cause failure of the LEDs.

5. When mounting the LEDs onto a PCB, the PCB holes must be aligned exactly with the lead position of the LED. If the LEDs are mounted with stress at the leads, it causes deterioration of the epoxy resin and this will degrade the LEDs.

sidelooker Infrared LED



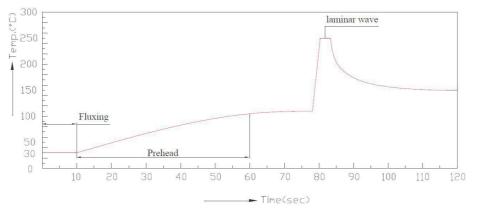
Soldering

1. Careful attention should be paid during soldering. When soldering, leave more than 3mm from solder joint to epoxy bulb, and soldering beyond the base of the tie bar is recommended.

2. Recommended soldering conditions:

Hand Soldering		DIP Soldering		
Temp. at tip of iron	300°C Max. (30W Max.)	Preheat temp.	100°C Max. (60 sec Max.)	
Soldering time	3 sec Max.	Bath temp. & time	260 Max., 5 sec Max	
	3mm Min.(From solder		3mm Min. (From solder joint	
Distance	joint to epoxy bulb)	Distance	to epoxy bulb)	

3. Recommended soldering profile



4. Avoiding applying any stress to the lead frame while the LEDs are at high temperature particularly when soldering.

5. Dip and hand soldering should not be done more than one time

6.After soldering the LEDs, the epoxy bulb should be protected from mechanical shock or vibration until the LEDs return to room temperature.

7.A rapid-rate process is not recommended for cooling the LEDs down from the peak temperature.

8.Although the recommended soldering conditions are specified in the above table, dip or hand soldering at the lowest possible temperature is desirable for the LEDs.

9. Wave soldering parameter must be set and maintain according to recommended temperature and dwell time in the solder wave.



Legal Disclaimer Notice

ALL PRODUCT, PRODUCT SPECIFICATIONS AND DATA ARE SUBJECT TO CHANGE WITHOUT NOTICE TO IMPROVE RELIABILITY, FUNCTION OR DESIGN OR OTHERWISE.

SIVAGO SEMICONDUCTOR CO.,LTD its affiliates, agents, and employees, and all persons acting on its or their behalf (collectively, "SIVAGO"), disclaim any and all liability for any errors, inaccuracies or incompleteness contained in any datasheet or in any other disclosure relating to any product.

SIVAGO makes no warranty, representation or guarantee regarding the suitability of the products for any particular purpose or the continuing production of any product. To the maximum extent permitted by applicable law, SIVAGO disclaims (i) any and all liability arising out of the application or use of any product, (ii) any and all liability, including without limitation special, consequential or incidental damages, and (iii) any and all implied warranties, including warranties of fitness for particular purpose, non-infringement and merchantability.

Statements regarding the suitability of products for certain types of applications are based on SIVAGO's knowledge of typical requirements that are often placed on SIVAGO products in generic applications. Such statements are not binding statements about the suitability of products for a particular application. It is the customer's responsibility to validate that a particular product with the properties described in the product specification is suitable for use in a particular application.Parameters provided in datasheets and / or specifications may vary in different applications and performance may vary over time. All operating parameters, including typical parameters, must be validated for each customer application by the customer's technical experts. Product specifications do not expand or otherwise modify Vishay's terms and conditions of purchase, including but not limited to the warranty expressed therein.

Except as expressly indicated in writing, SIVAGO products are not designed for use in medical, life-saving, or life-sustaining applications or for any other application in which the failure of the SIVAGO product could result in personal injury or death.Customers using or selling SIVAGO products not expressly indicated for use in such applications do so at their own risk.Please contact authorized SIVAGO personnel to obtain written terms and conditions regarding products designed for such applications.

No license, express or implied, by estoppel or otherwise, to any intellectual property rights is granted by this document or by any conduct of SIVAGO. Product names and markings noted herein may be trademarks of their respective owners.